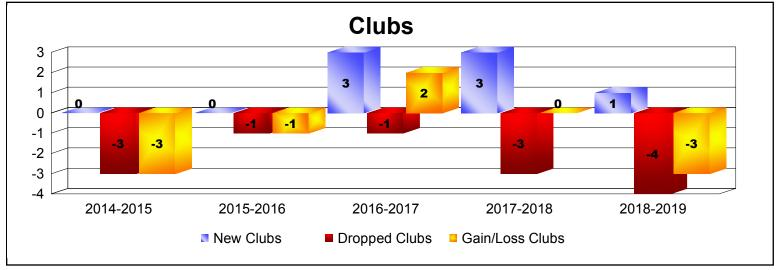
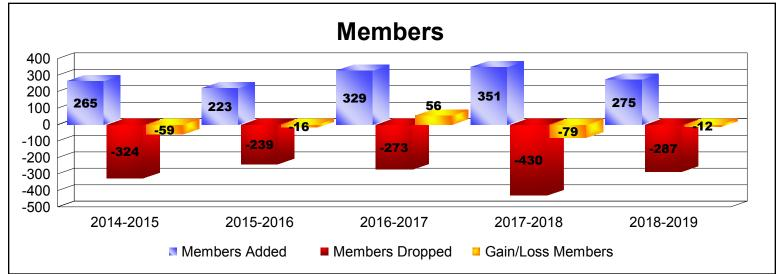
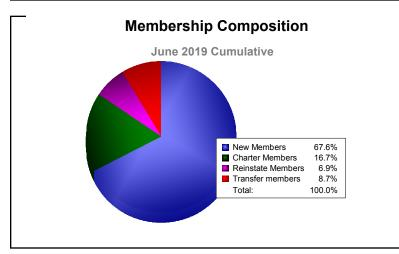
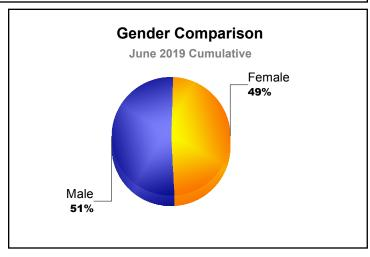
District 35 I As of June 2019 Cumulative

Year	New Clubs	Dropped Clubs	Gain/ Loss Clubs	New Members	Charter Members	Reinstate Members	Transfer Members	Total Member Added	Total Members Dropped	Gain/ Loss Members
2014-2015	0	-3	-3	201	3	26	35	265	-324	-59
2015-2016	0	-1	-1	158	8	9	48	223	-239	-16
2016-2017	3	-1	2	166	116	9	38	329	-273	56
2017-2018	3	-3	0	220	74	20	37	351	-430	-79
2018-2019	1	-4	-3	186	46	19	24	275	-287	-12
Average	1	-2	-1	186	49	17	36	289	-311	-22









MBR0065 Page 1 of 1 10/3/2019 3:09:43PM